

Name of the Company :NIHAR INFO GLOBAL LIMITED

Scrip Code:531083	NIHAR INFO GLOBAL LIMITED		,EQUITY
Quarter Ended: MAR'2015			
Partly Paid-up Shares:	No. of Partly Paid-up Shares:	As a % of total No. of partly paid-up Shares	As a % of total No. of shares of the company
Held by promoter/promoter group	0	0	0
Held by Public	0	0	0
TOTAL:	0	0	0
Outstanding Convertible Securities:	No. of outstanding Securities	As a % of total No. of outstanding convertible securities	As a % of total No. of shares of the company, assuming full conversion of the convertible securities
Held by promoter/promoter group	0	0	0
Held by Public	0	0	0
TOTAL:	0	0	0
Warrants:	No. of Warrants	As a % of total No. of Warrants	As a % of total No. of shares of the company, assuming full conversion of warrants
Held by promoter/promoter group	0	0	0
Held by Public	0	0	0
TOTAL:	0	0	0
Total paid-up capital of the company, assuming full conversion of warrants and convertible securities	5000100		

For Nihar Info Global Limited

[Signature]
Managing Director

Table 1 (A) - Statement Showing Share Holding Pattern

Category code	Category of Shareholder	Number of Shareholders	Total Number of shares	Number of shares held in dematerialised form	Total shareholding as a percentage of total number of shares		Shares pledged or otherwise encumbered	
					As a Percentage of (A+B)1	As a Percentage of (A+B+C)	Number of Shares	As a percentage
(A)	(A)	(B)	(C)	(D)	(E)	(F)	(G)	(H)=(G)/(H)*100
(A)	Shareholding of Promoter and Promoter Group							
	1 Indian							
(a)	Individuals/Hindu Undivided Family	4	1602916	1602916	32.0	32.00	4445	0.28
(b)	Central Government/State Government(s)	0	0	0	0	0	0	0
(c)	Bodies Corporate	2	1647403	1647403	32.9	32.95	0	0
(d)	Financial Institutions/Banks	0	0	0	0	0	0	0
(e)	Any Others(Specify)	0	0	0	0	0	0	0
(e-1)	Mutual Funds	0	0	0	0	0	0	0
(e-2)	Trusts	0	0	0	0	0	0	0
	Sub Total (A)(1)	6	3250319	3250319	65.0	65.01	4445	0.28
	2 Foreign							
(a)	Individuals (Non Resident Indians/Foreign Individuals)	0	0	0	0	0	0	0
(b)	Bodies Corporate	0	0	0	0	0	0	0
(c)	Institutions	0	0	0	0	0	0	0
(d)	Qualified Foreign Investor	0	0	0	0	0	0	0
(e)	Any Others(Specify)	0	0	0	0	0	0	0
(e-1)	Overseas Corporate Bodies	0	0	0	0	0	0	0
(e-2)	Trusts	0	0	0	0	0	0	0
	Sub Total (A)(2)	0	0	0	0	0	0	0
	Total Shareholding of Promoter and Promoter Group (A)=(A)(1)+(A)(2)	6	3250319	3250319	65.01	65.01	4445	0.28
(B)	Public Shareholding							
	1 Institutions							
(a)	Mutual Funds/UTI	0	0	0	0	0	0	0
(b)	Financial Institutions/Banks	0	0	0	0	0	0	0
(c)	Central Government/State Government(s)	0	0	0	0	0	0	0
(d)	Venture Capital Funds	0	0	0	0	0	0	0
(e)	Insurance Companies	0	0	0	0	0	0	0
(f)	Foreign Institutional Investors	0	0	0	0	0	0	0
(g)	Foreign Venture Capital Investors	0	0	0	0	0	0	0
(h)	Qualified Foreign Investor	0	0	0	0	0	0	0
(i)	Any Others(Specify)	0	0	0	0	0	0	0
(i-1)	Foreign Companies	0	0	0	0	0	0	0
(i-2)	Trusts	0	0	0	0	0	0	0
	Sub Total (B)(1)	0	0	0	0	0	0	0
	2 Non-Institutions							
(a)	Bodies Corporate	63	1057790	1057790	21.16	21.16	0	0
(b)	Individuals	8605	525648	453372	10.51	9.07	0	0
(c)	Individual shareholders holding nominal share capital upto Rs.1 lakh	9	158675	134799	3.17	2.71	0	0
(d)	Individual shareholders holding nominal share capital in excess of Rs.1 lakh	0	0	0	0	0	0	0
(e)	Qualified Foreign Investor	0	0	0	0	0	0	0
(f)	Any Others(Specify)	0	0	0	0	0	0	0
(f-1)	Non Resident Indians	0	0	0	0	0	0	0
(f-2)	Overseas Corporate Bodies	0	3033	3033	0.06	0.06	0	0
(f-3)	Trusts	0	0	0	0	0	0	0
(f-4)	Employees	0	0	0	0	0	0	0
(f-5)	Clearing Members	0	0	0	0	0	0	0
(f-6)	Foreign Nationals	11	4935	4525	0.09	0.09	0	0
(f-7)	Foreign Portfolio Investor (Individuals)	0	0	0	0	0	0	0
(f-8)	Foreign Portfolio Investor (Corporate)	0	0	0	0	0	0	0
	Sub Total (B)(2)	63	1749681	1653529	34.99	33.07	0	0
	Total Public Shareholding (B)=(B)(1)+(B)(2)	63	1749681	1653529	34.99	33.07	0	0
	Total (A)+(B)	12	5000000	4903848	100.00	98.08	4445	0.28
(C)	Shares held by Custodians and against Depository receipts have been issued							
	1 Shareholding of Promoter and Promoter Group	0	0	0	0	0	0	0
	2 Public Shareholding	0	0	0	0	0	0	0
	Grand Total (A)+(B)+(C)	12	5000000	4903848	100	98	4445	0.28

ANG_Patt_20150321

For Mihar into Global Limited

[Signature]
Managing Director

(iii) Statement showing holding of securities (including shares, warrants, convertible securities) of persons belonging to the

Sr. No	Name of the Shareholders	Details of Shares held		Encumbered shares(*)		Details of warrants		Details of convertible securities		Total shares (including underlying shares assuming full conversion of warrants and convertible securities) as a % of diluted share capital
		Number of Shares	As a % of grand Total (A)+(B)+(C)	Number	As a Percentage (A)/(A+B)+(C) of sub-class shares.	Number of warrants held	As a % total number of warrants of the same class	Number of Convertible securities held	As a % total number of securities of the same class	
1	NIHAR STOCKS LIMITED	1259409	25.18808	0	0	0	0	0	0	0
2	B.S.N. SURYANARAYANA	725423	14.5085	4445	0.09	0	0	0	0	25.19
3	BODA NITHISHA	466950	9.321	0	0	0	0	0	0	24.51
4	DIVYESH NIHAR BODA	411394	8.22788	0	0	0	0	0	0	8.32
5	BSN CORPORATE ADVISORY SERVICES PRIVATE LIMITED	888000	17.76	0	0	0	0	0	0	8.33
6	BODA VIJAYA LAXMI	47	0.00094	0	0	0	0	0	0	7.76
	Total	3158319	63.01	4445	0.09	0	0	0	0	65.01

(*) The term "encumbered" has the same meaning as assigned to it in regulation 2B(3) of the SAST Regulations, 2011.

Note: 1. The above shares held by Mr. B.S.N Suryanarayana includes 1,50,000 shares given as security to APF Investments and Leasing Pvt.Ltd and 1,00,000 shares given to Acharya placements Pvt. The shares now stand reduced to 10650 and 12700 shares respectively

For Nihar Info Global Limited

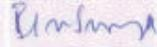
[Signature]

Managing Director

III (C) Statement showing holding of securities (including shares, warrants, convertible securities) of persons belonging to the category "Public" and holding more than 1% of the total number of shares.

Sr. No	Name of the Shareholders	Number of Shares held	Shares as a percentage of total number of shares (A) + (D) + (C) indicated in Statement at para (i)(a) above	Details of warrants		Details of convertible securities		Total shares (including underlying shares assuming full conversion of warrants and convertible securities) as a % of diluted share capital
				Number of warrants held	As a % total number of warrants of the same class	Number of Convertible securities held	As a % total number of securities of the same class	
1	APR INVESTMENTS AND LEASING PVT LTD	715583	14.21	0	0	0	0	14.21
2	PANDEI R&B BUILD TECH PRIVATE LIMITED	100000	2.00	0	0	0	0	2.00
3	K KUMAR RANA PROJECTS PVT LTD	100000	2.00	0	0	0	0	2.00
4	USHARNAV FINANCE LIMITED	58414	1.13	0	0	0	0	1.13
	Total	971997	19.44	0	0	0	0	19.44

For Nihar Into Global Limited



Managing Director

01 C) (ii) Statement showing holding of securities (including shares, warrants, convertible securities) of persons (together with PAC) belonging to the category "Public" and holding more than 5% of the total number of shares of the company

Sr No	Name(s) of the Shareholder(s) and Persons Acting in Concert (PAC) with them	Number of Shares held	Shares as a percentage of total number of shares (i.e., Grand Total (A)+(B)+(C) indicated in Statement of para (i)(c) above)	Details of warrants:		Details of convertible securities		Total shares (including underlying shares assuming full conversion of warrants and convertible securities) as a % of diluted share capital
				Number of warrants held	As a % total number of warrants of the same class	Number of Convertible securities held	As a % total number of securities of the same class	
1	APR INVESTMENTS AND LEASING PVT LTD	715083	14.31	0	0	0	0	14.31
	Total	715083	14.31	0	0	0	0	14.31

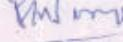
for Nihar Info Global Limited

[Signature]
Managing Director

(b) (d) Statement showing details of locked-in shares

Sr. No	Name of the Shareholders	Number of Shares	Shares as a percentage of total number of shares (i.e., Grand total (A)+(B)+(C) indicated in Statement at para (a) above)	Promoter / Promoter Group / Public
Total:		0	0	0


For Nihar Info Global Limited



Managing Director

(ii) (a) Statement showing details of Depository Receipts (DRs)

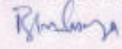
Sr No	Type of outstanding DR (ADRs, GDRs, SDRs, etc.)	Number of outstanding DRs	Number of Shares underlying outstanding DRs	Shares underlying outstanding DRs as a percentage of total number of shares (i.e., Grand Total (A)+(B)+(C) indicated in Statement at para (i)(a) above)
		0	0	0
Total:		0	0	0

For Nihar Indo Global Limited

Managing Director

(II)(b) Statement showing holding of Depository Receipts (DRs), where underlying shares held by 'promoter/promoter group' are in excess of 1% of the total number of shares

Sr. No	Name of the DR Holder	Type of outstanding DR (ADRs, GDRs, SDRs, etc.)	Number of Shares underlying outstanding DRs	Shares underlying outstanding DRs as a percentage of total number of shares (i.e., Grand Total (A)+(B)+(C) indicated in Statement at para (I)(a) above)
	Total:		0	0

For Nihar Info Global Limited



Managing Director

(A) [i] Statement showing the voting pattern of shareholders if more than one class of shares/securities is issued by the issuer. Give description of voting rights for each class of security
 Class X: Equity
 Class Y: Not Applicable
 Class Z: Not Applicable

Category code	Category of Shareholder	Number of Voting Rights held in each class of securities				Total Voting Rights (I+Y+Z) (VI)	Tot. % Voting Rights i.e. (VI)	
		Class X (I)	Class Y (Y)	Class Z (Z)	(VI)		As a percentage of (A+Y) (VI)	As a percentage of (A+B+C) (VII)
(A)	Shareholding of Promoter and Promoter Group							
1	Indian							
(a)	Individuals/Hindu Undivided Family							
(b)	Central Government/State Government(s)	1602916	0	0	1602916	33.09	32.09	
(c)	Bodies Corporate	0	0	0	0	0.00	0.00	
(d)	Financial Institutions/Banks	1647403	0	0	1647403	32.98	32.98	
(e)	Any Others (Specify)	0	0	0	0	0	0	
(f-i)	Mutual Funds	0	0	0	0	0	0	
(j-k)	Trusts	0	0	0	0	0	0	
	Sub Total (A)(1)	3250319	0	0	3250319	66.07	65.07	
2	Foreign							
(a)	Individuals (Non Resident Indians/Foreign Individuals)	0	0	0	0	0	0	
(b)	Bodies Corporate	0	0	0	0	0	0	
(c)	Institutions	0	0	0	0	0	0	
(d)	Classified Foreign Investor	0	0	0	0	0	0	
(e)	Any Others (Specify)	0	0	0	0	0	0	
(f-i)	Overseas Corporate Bodies	0	0	0	0	0	0	
(j-k)	Trusts	0	0	0	0	0	0	
	Sub Total (A)(2)	0	0	0	0	0	0	
	Total shareholding of Promoter and Promoter Group (A)=(A)(1)+(A)(2)	3250319	0	0	3250319	66.07	65.07	
(B)	Public Shareholding							
1	Institutions							
(a)	Mutual Funds/UTI	0	0	0	0	0	0	
(b)	Financial Institutions/Banks	0	0	0	0	0	0	
(c)	Central Government/State Government(s)	0	0	0	0	0	0	
(d)	Venture Capital Funds	0	0	0	0	0	0	
(e)	Insurance Companies	0	0	0	0	0	0	
(f)	Foreign Institutional Investors	0	0	0	0	0	0	
(g)	Foreign Venture Capital Investors	0	0	0	0	0	0	
(h)	Qualified Foreign Investor	0	0	0	0	0	0	
(i)	Any Others (Specify)	0	0	0	0	0	0	
(j-k)	Foreign Companies	0	0	0	0	0	0	
(l-m)	Trusts	0	0	0	0	0	0	
	Sub Total (B)(1)	0	0	0	0	0	0	
2	Non-institutions							
(a)	Bodies Corporate	1057790	0	0	1057790	21.9	21.28	
(b)	Individuals							
	Individual shareholders holding normal share capital upto Rs.1 lakh	325648	0	0	325648	36.1	10.51	
	Individual shareholders holding normal share capital in excess of Rs.1 lakh	158075	0	0	158075	1.7	1.17	
(c)	Qualified Foreign Investor	0	0	0	0	0	0	
(d)	Any Others (Specify)	0	0	0	0	0	0	
(e-f)	Non Resident Indians	0	0	0	0	0	0	
(g-h)	Overseas Corporate Bodies	3033	0	0	3033	0.08	0.081	
(i-j)	Trusts	0	0	0	0	0	0	
(k-l)	Employees	0	0	0	0	0	0	
(m-n)	Clearing Members	0	0	0	0	0	0	
(o-p)	Foreign Nationals	4535	0	0	4535	0.09	0.091	
(q-r)	Foreign Portfolio Investor (Individuals)	0	0	0	0	0	0	
(s-t)	Foreign Portfolio Investor (Corporate)	0	0	0	0	0	0	
	Sub Total (B)(2)	1749681	0	0	1749681	34.9	34.99	
	Total Public Shareholding (B)=(B)(1)+(B)(2)	1749681	0	0	1749681	34.9	34.99	
	Total (A)+(B)	5000000	0	0	5000000	100	100	
(C)	Shares held by custodians and agent depository receipts have been issued							
1	Shareholding of Promoter and Promoter Group	0	0	0	0	0	0	
2	Public Shareholding	0	0	0	0	0	0	
	Grand Total (A)+(B)+(C)	5000000	0	0	5000000	100	100	

NR_Pvt_20150831

For Nihal Info Global Limited

Rahul
 Managing Director